

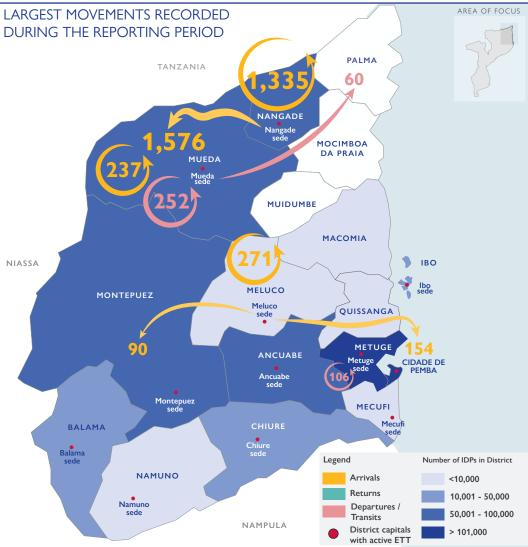
DISPLACEMENT TRACKING MATRIX - Mozambique EMERGENCY TRACKING TOOL (ETT)

DTM Emergency Tracking Tool (ETT) is deployed to track and provide up-to-date information on sudden displacement and other population movements

ETT Report: No. 146/ 23 February - 02 March 2022

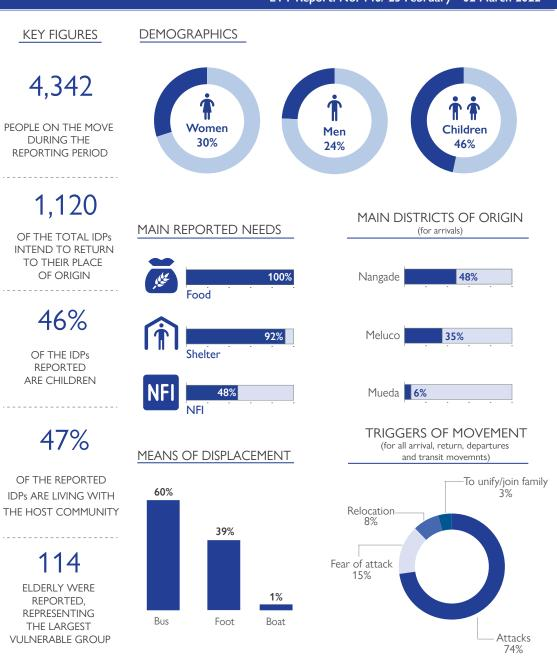
UN MIGRATI

During the reporting period (23 February to 02 March 2022), a total of 67 movements were recorded - 60 Arrivals (3,824 individuals), 2 transits (100 individuals) and 5 departures (418 individuals). The largest arrival movements were recorded in Mueda (1,823 individuals), Nangade (1,335 individuals), Meluco (271 individuals), Cidade de Pemba (218 individuals) and Montepuez (90 individuals). The largest transit was observed in Mueda (100 individuals). The largest departures were observed in Mueda (299 individuals) and Metuge (106 individuals). Of the total population captured by the ETT, 38 per cent were displaced for the first time, and 62 per cent of reported IDPs had been displaced more than once prior to this latest



The depiction and use of boundaries, geographic names, and related data shown on maps and included in this report are not warranted to be error free nor do they imply judgment on the legal status of any territory, endorsement or acceptance of such boundaries by IOM.

Creation date: 03 March 2022 | Source: IOM ETT | Feedback: DTMMozambique@iom.int | Displacement.iom.int/Mozambique | @IOM_Mozambique



When quoting, paraphrasing, or in any other way using the information mentioned in this report, the source needs to be stated appropriately as follows: : "The International Organization for Migration March, 2022, Displacement Tracking Matrix"

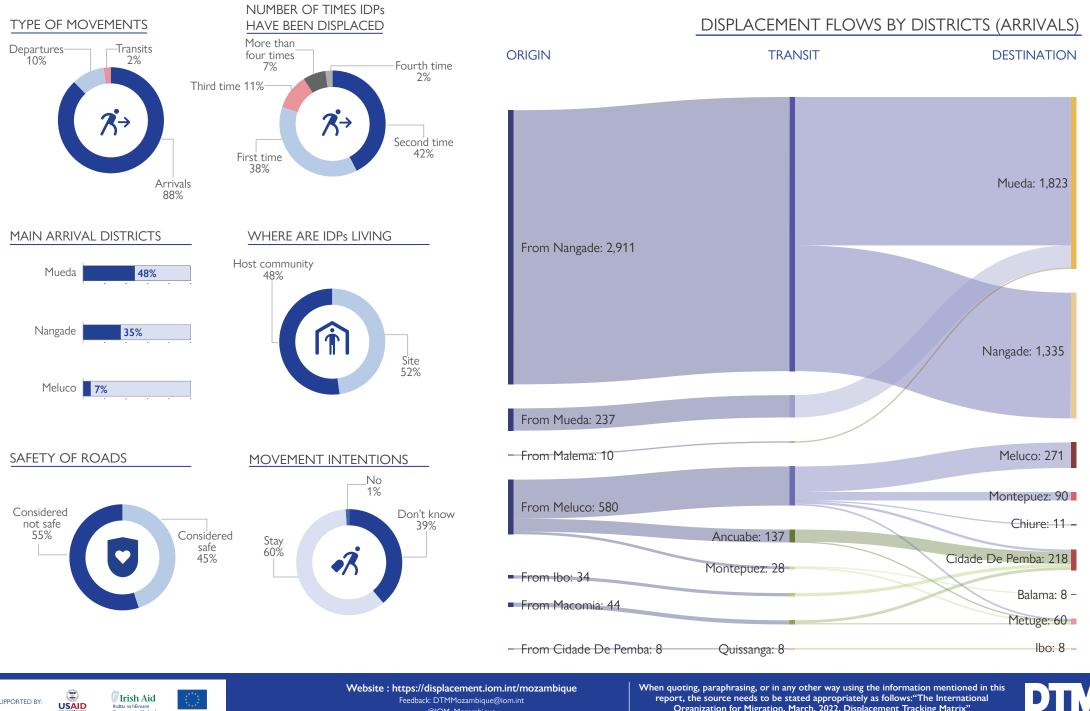


SUPPORTED BY:

Rialtas na hÉireann Government of Ireland

Humanitarian Aid and Civil Protection





Feedback: DTMMozambique@iom.int @IOM_Mozambique

report, the source needs to be stated appropriately as follows:"The International Organization for Migration, March, 2022, Displacement Tracking Matrix"





VULNERABILITIES BY LOCALITY (ARRIVALS)

District/Locality	Total number of Individuals	Unaccompanied/separated children	Pregnant women	Ederly	People with disabilities
Mueda	1,823	3	25	64	-
Imbuhu	483	-	8	14	-
Natsenge	160	-	2	6	-
Negomano	171	1	1	7	-
Vila de Mueda	1,009	2	14	37	-
Nangade	1,335	-	4	32	-
Chitunda	216	-	-	3	-
Holota	305	-	2	7	-
Ndenganamade	225	-	1	5	-
Ntanga	589	-	1	17	-
Meluco	271	-	4	-	2
Sede	271	-	4	-	2
Cidade De Pemba	218	-	-	5	-
Eduardo Mondlane	129	-	-	-	-
Mahate	38	-	-	5	-
Metula	51	-	-	-	-
Montepuez	90	-	-	-	-
Chimoio	38	-	-	-	-
Cidade de Montepuez	1	-	-	-	-
M'Pupene	11	-	-	-	-
Nanhupo B	9	-	-	-	-
Unidade	31	-	-	-	-
Metuge	60	-	3	3	-
7 de Abril	21	-	1	3	-
Manono	28	-	2	-	-
Nlucune	11	-	-	-	-
Chiure	11	-	-	-	-
Micone	11	-	-	-	-
lbo	8	-	-	-	-
Matemo	8	-	-	-	-
Balama	8	1	-	-	-
Marimba B	8	1	-	-	-
Grand Total	3,824	4	36	104	2



Humanitarian Aid and Civil Protection Website : https://displacement.iom.int/mozambique Feedback: DTMMozambique@iom.int @IOM_Mozambique When quoting, paraphrasing, or in any other way using the information mentioned in this report, the source needs to be stated appropriately as follows: "The International Organization for Migration, March, 2022, Displacement Tracking Matrix"

