

FLOW MONITORING DASHBOARD - ETHIOPIA April 2020

Publication Date: 18 May 2020

Outgoing

22%

EU-IOM Joint Initiative for Migrant Protection and Reintegration * * * * Funded by European Union Humanitarian Aid

Flow Monitoring Points

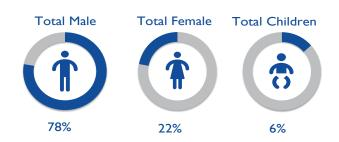
OVERVIEW

In April 2020, a total of 5,431 movements were observed across Ethiopia's five flow monitoring points (FMPs). This represents a 15% decrease in daily average movement in comparison with March 2020 when an average of 247 movements per day were observed. The average daily movement has been impacted by measures taken to contain the spread of CoVID-19 in the region (see the illustration below).



For the first time in 27 months of flow monitoring data collection, the incoming movements (78%) are significantly higher than outgoing movements (22%). A total of 1,199 movements were observed leaving Ethiopia, of which 719 (60%) were going to Somalia. 4,232 movements were entering Ethiopia, of which 1,558 (37%) were observed coming from Sudan. The majority of the observed population was male (78%), while 22% was female. 6% of those moving were children, out of which close to three quarters were boys.

DEMOGRAPHICS



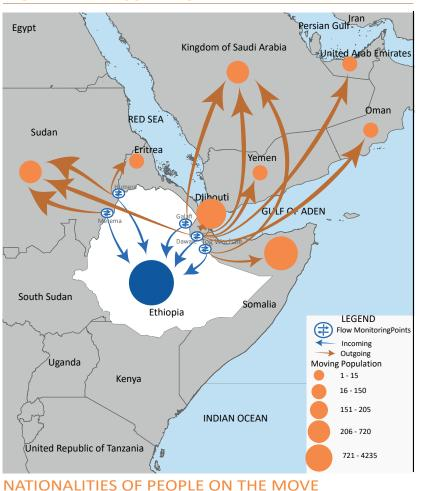
VULNERABILITY PROFILE

(†)	1.9%	Male Unaccompanied children
(†)	0.8%	Childen under 5 years
(1)	0.6%	Female Unaccompanied children
(1)	0.6%	Lactating Mothers
(*)	0.5%	Pregnant Females
(f)	0.5%	Elderly people

KEY FIGURES



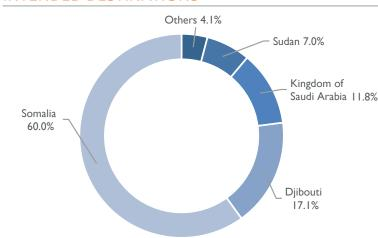
MOVEMENT ILLUSTRATION





INTENDED DESTINATIONS

Incoming 78%



*Please note that figures from Yemen and the Kingdom of Saudi Arabia should be interpreted jointly, as movement to KSA often passes through Yemen.

TYPE OF FLOW

