LIBYA'S MIGRANT REPORT



Key Findings

Round 36 • March - April 2021



591,415 migrants in Libya



US\$ 849

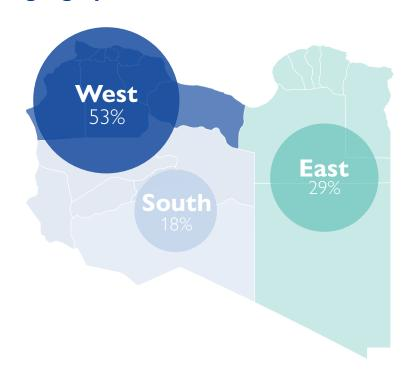
migration journey cost (average per person)



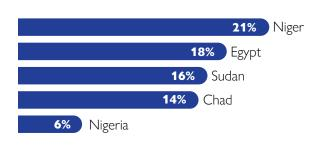
37%

of migrants reported that the remittances they send home are the primary source of income for their household

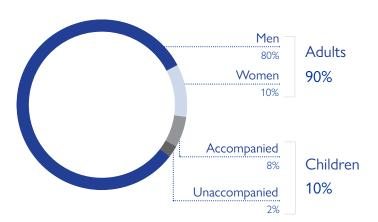
Distribution of migrants per geographical areas



Top 5 nationalities



Demographics



Migrants were present in:

communities (muhallas) **580** (out of 667)

1,983

Interviews with key informants

100

municipalities (baladiyas) (out of 100)

4,828

Interviews with migrants

(Flow Monitoring Surveys)