## FLOW MONITORING: IN-/ OUTFLOWS OF CAMBODIAN NATIONALS TO AND FROM THAILAND



## **OVERVIEW | APRIL 2019**

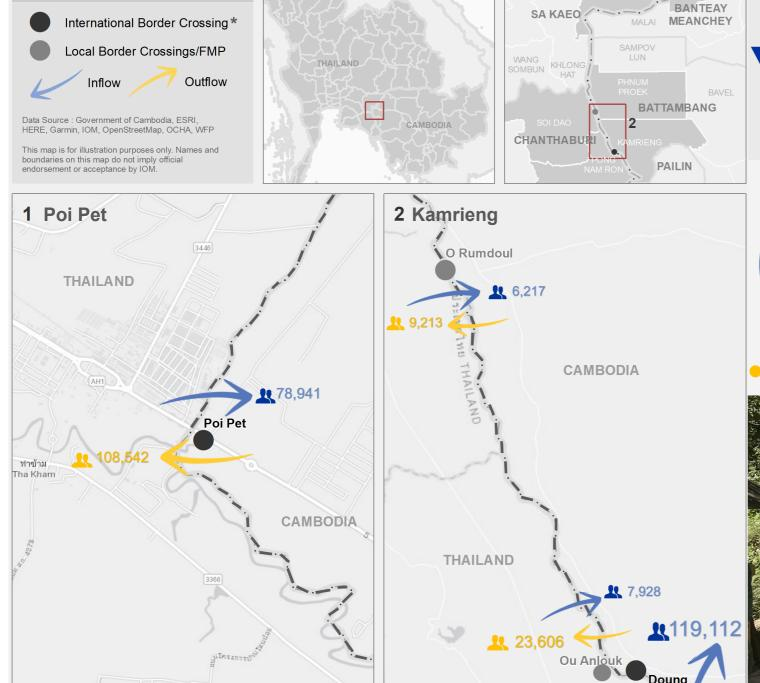
**Cross Border Movement** 

**Border Crossing Points** 



46,964

Overall movements tracked by IOM Flow Monitoring Points (FMPs) of Cambodian nationals between Cambodia and Thailand in Poi Pet and Kamrieng districts during April 2019



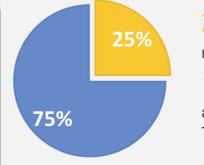
LAO PEOPLE'S DEMOCRATIC

โสนน้อย

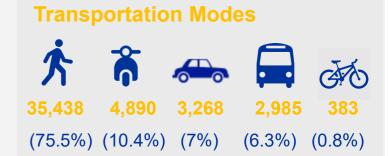
1 cm = 250 meters

## The total number of movements at the 2 DTM Flow Monitoring Points (FMPs) consist of:





25% of the overall movements, a total of 11,605 individuals, are estimated to cross to Thailand for employment



\* The remaining 75% percent are believed to cross to Thailand for various other reasons, such as daily activ-Vorkers Others ities/ tasks (i.e. selling goods, shopping, going to the market), medical check-ups or visiting friends/family



Picture: Border Police Opening the Gate at the local check point/ FMP Ou Anlouk

<sup>\*</sup>Data from international crossing points (Poi Pet and Doung) was provided by the Cambodian Ministry of Interior The official statistics include the crossings recorded with border passes and national passports