

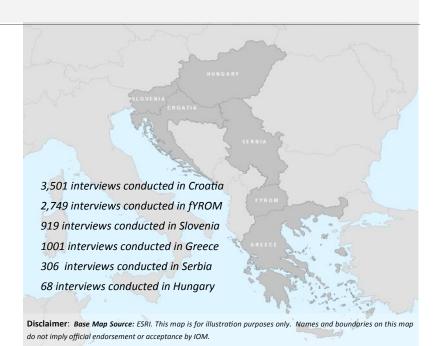
# ANALYSIS: FLOW MONITORING SURVEYS

DATA COLLECTED 08 OCTOBER 2015 — 14 MARCH 2016

8.544 MIGRANT INTERVIEWS CONDUCTED TO DATE BY IOM IN CROATIA, TYROM, SLOVENIA, GREECE, SERBIA AND HUNGARY

### **Contents**

- About DTM's Flow Monitoring Surveys
- Methodology
- Overview
- Syrians
- **Afghans**
- **Iragis**
- **Nationals from African Countries**
- Annex: Interview form



Visit IOM's interactive map to view data on flows: migration.iom.int/europe

# **About DTM's Flow Monitoring Surveys**

This report contains the findings of IOM's Displacement Tracking Matrix (DTM) from surveys conducted between 08 October 2015 and 14 March 2016. This research is ongoing, and is being conducted within the framework of IOM's research on populations on the move through the Mediterranean and Western Balkan Routes to Europe. The survey has been carried out by IOM field staff in Croatia since October 2015, with the same survey interviews more recently also being conducted by field staff in Greece, the former Yugoslav Republic of Macedonia (fYROM), Serbia, Hungary, and Slovenia.

The survey gathers information about migrants' profiles, including age, sex, areas of origin, levels of education, key transit points on their route, cost of journey, motives, and intentions. Responses are analysed by nationality rather than based on where the interviews were conducted for two reasons: the populations moving through these countries are moving very quickly, and can therefore be considered part of the same "flow", and the same interview questions are used in all locations. Therefore, information on where interviews have been conducted (the map above) is presented for operational purposes rather than for the purposes of analysis.


#### INTERNATIONAL ORGANIZATION FOR MIGRATION

CONTACTS Displacement Tracking Matrix migration.iom.int **\*** +41.22.7179.271





IOM Information Gathering activities are supported by:



**Swiss Agency for Development** and Cooperation SDC



# **Methodology**

This survey is conducted amongst migrants and refugees as they transit from Greece through the Western Balkan Route to Slovenia, in locations of entry, transit, and exit where IOM already has a presence and assists with other activities, such as registration, referrals, or orientation. The questionnaire contains 16 multiple choice questions translated into Arabic, Dari, Pashtu, Urdu, French and Farsi. Respondents are approached in an ad hoc manner by IOM field staff, with those who give their consent to be interviewed proceeding with the remainder of the questions. This may constitute a selection bias, since those willing to respond tend to be young adult males who are confident enough to be interviewed in a public space, and who speak some English. Not all locations where interviews are conducted dispose of translators, and although the interview forms are translated, in practice many interviews are by necessity initiated by field staff striking up a basic conversation in English. Therefore, the sample obtained with this technique is not statistically representative of the migrant population because the individuals in the sample are not selected using a systematic random sampling technique with a pre-existing framework.

This, however, has allowed DTM to accumulate a vast number of interviews in a short space of time. Although this sample cannot be considered statistically representative on its own, the dataset can be further analysed within the group (i.e., Syrian adult female or Afghan young male population etc.) once a sufficient number of interviews per group of interest become available. The survey also enables the identification of interesting trends worthy of further investigation, and the findings can be compared with other sources of information for a fuller picture. For a comprehensive overview of these mixed migration flows, this analysis should be read in conjunction with DTM's weekly flows compilation, which provides an overview of migration flow trends and developments in countries of first arrival and other countries along the migratory route in Europe. The data on registered arrivals is collated by IOM through consultations with ministries of interior, coast guards, police forces, and other relevant national authorities.

# Flow Monitoring Data Analysis Overview

Between 8 October 2015 and 14 March 2016 IOM field staff in Greece, fYROM, Croatia, Slovenia and Hungary amassed interviews with 8, 544 migrants and refugees, of which 522 people were interviewed over the week from 9 – 14 March Individuals of Syrian, Afghan, Iraqi, nationalities comprised 93% of all respondents. The analysis of these three nationalities is presented in the following pages. Nationals from African countries are analysed together due to the low numbers, rendering each separate national group from the continent statistically insignificant.

On 19 January 2015 the authorities in countries along the Western Balkan Route, starting with fYROM and ending with Slovenia introduced a new regulation allowing entry only to those migrants expressing their intent to seek asylum in Germany, Austria, or, in some cases, the country they were entering. News of this new policy spread fast amongst the migrant populations, as indicated by data collected from IOM's flow monitoring surveys. In the 2,793 interviews collected from 8 October 2015 to 19 January 2015, 62% of migrants stated that Germany or Austria was their intended country of final destination. From 19 January 2016 to 14 March 2016, 5,747 interviews were collected, from which 84% of migrants stated Germany or Austria as their intended country of destination. This equates to a rise of 35% in migrants who stated Germany or Austria as their intended country of destination. Although not all countries are consistently enforcing this policy, it nevertheless has had a noticeable effect on responses to this survey. It remains unclear whether migrants are changing their plans in accordance with changing policies, or whether they are no longer providing accurate answers to this question.

On 18 February 2016, the Heads of Police Services of the Republic of Austria, the Republic of Slovenia, the Republic of Croatia, the Republic of Serbia and fYROM issued a joint statement to enhance cooperation in migration flow management and agreed on new registration procedures and conditions to cross borders. Read the joint statement here. The measure, implemented from 21 February, had an immediate effect on the results of the surveys. While in the week prior to 21 February 25% of survey respondents were Afghan, in the following weeks (up to 14 March 2016) subsequent to this policy development, this figure decreased by 68%, so that only 8% of respondents were of Afghan nationality.

### **General Trends**

This section provides the analysis of associations between variables for the entire sample of 8,544 individuals interviewed from 8 October 2015 to 14 March 2016. In order to see the relationships between various categorical variables, chi–square tests of independence were conducted. Chi-square tests use frequency data from a sample to evaluate the relationship between two variables. Each individual in the sample is classified on both of the two variables, creating a two-dimensional frequency distribution matrix. Comparing the expectations about the proportions with the observations, the tests allow to see whether the established proportions are significant enough to conclude that there is a structural difference between two variables.

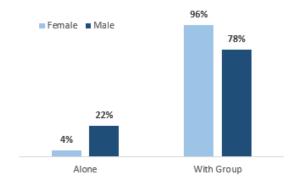
All results presented in this section are statistically significant with p value < 0.05.

### Journey

Women seem to travel more in groups as compared to men. 96% of women were travelling in groups compared to 78% of men.

	Alone	With Group	Row Total	
Female	65	1445	1510	
	4.31%	95.70%	100%	
Male	1553	5469	7022	
	22.12%	77.88%	100%	
Chi Squared 256.558 p <0.001				

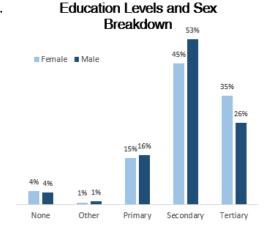
### Sex breakdown and percentage of individuals travelling alone and in a group



### **Education**

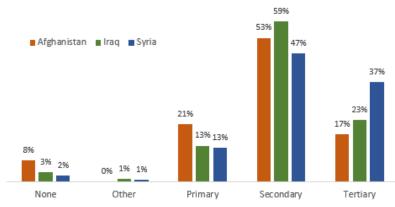
Women along the route obtained a higher level of education than men. 35% of women reported having obtained tertiary education, compared to 26% of men.

	None	Other	Primary	Secondary	Tertiary	Row Total
Female	65	10	226	684	526	1511
	4.30%	0.66%	14.96%	45.27%	34.81%	100%
Male	273	76	1105	3730	1842	7026
	3.89%	1.08%	15.73%	53.09%	26.22%	100%
Chi Squared 51.019 p <0.001						



37% of Syrians reported having obtained tertiary education versus 23% of Iraqi and 17% of Afghans.

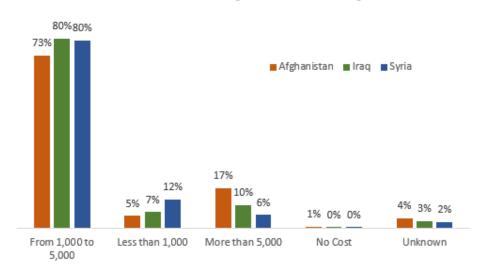
# Education Levels and Nationality



### **Cost of Journey**

Afghans comprise a larger proportion of individuals paying more than 5,000 USD on the journey, compared to other nationalities. 17% of Afghans reported paying more than 5,000 USD for the journey versus 10% of Iraqis and 6% of Syrians.

# Cost of Journey and Nationality



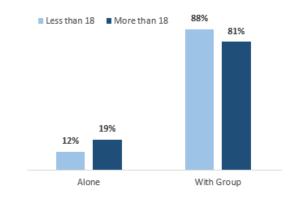
### Children

Children tend to travel more with a group and with family members.

88% of children were travelling with a group, versus 81% of adults.

	Alone	With Group	Row total	
<18	52	399	394	
	11.53%	88.47%	100%	
> 18	1561	6513	8074	
	19.33%	80.67%	100%	
Chi Squared 16.956 p <0.001				

### Children and Adults Travelling Alone or With a Group



Children also tend to travel with family members, compared to adults.

77% of children were travelling with family members versus 70% of adults.

	Family	Non Family	Row Total		
<18	308	91	399		
	77.19%	22.81%	100.%		
>18	4559	1948	6507		
	70.06%	29.94%	100.%		
Chi Squared 9.185 p < 0.002					

Children seem to report paying larger amount of money for the journey. 15% of children reported paying more than 5,000 USD for the journey, compared to 9% of adults.

Furthermore, **8%** of children reported not knowing the estimated cost of their journey, compared to **2%** of adults.

	From 1,000	Less than	More than			
	to 5,000	1,000	5,000	No Cost	Unknown	Row Total
<18	300	43	67	4	37	451
	66.52%	9.53%	14.86%	0.89%	8.20%	100%
>18	6423	704	728	27	199	8081
	79.48%	8.71%	9.01%	0.33%	2.46%	100%
Chi Squared 79.613 p<0.001						

# **Syrian Nationals**

Between 08 October 2015 and 14 March 2016, 4,034 respondents of Syrian nationality were surveyed in Greece, Croatia, fYROM, Slovenia, Serbia and Hungary. This constitutes 47% of the total number of individuals surveyed.

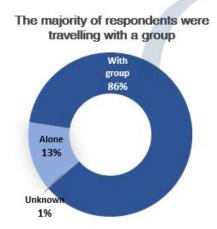
# **Syrian Respondents**

- 4,034 interviews conducted with Syrian respondents (48% of total)
- 90% of Syrians reported departing from Syria
- 86% of Syrians reported travelling with a group

08 October 2015 - 14 March 2016

### **Demographics: Syrians**

The average Syrian respondent was 29 years old. The majority of respondents were male (76%). The majority of respondents (86%), were travelling with a group, while only 13% reported travelling alone. Out of 86% of individuals travelling with a group, 77% reported travelling with family, while 23% reported travelling with non-family members. Furthermore, out of 77% of those who were travelling with family, 38% reported travelling with spouse and children, 21% reported travelling with non first line relatives, 12% with spouse, and 11% with parents. The remaining 18% were travelling either with children or siblings.



Out of 87% of those travelling with a group, the majority were travelling with family members

Non-family 23%

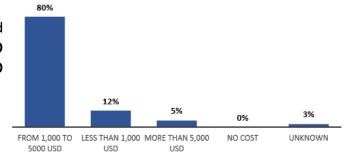
Family

77%

Percentage of individuals and amount of money spent of the journey

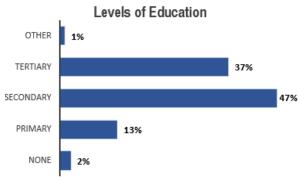
### **Cost of Journey: Syrians**

The predominant majority of the individuals (80%) reported the estimated cost of their journey from 1,000 to 5,000 USD per person, while 12% reported paying less than 1,000 USD for the journey.



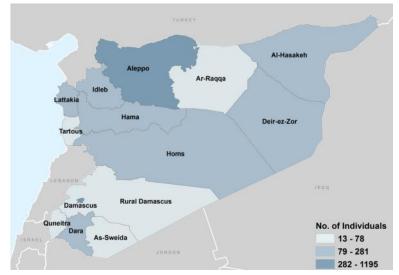
### **Levels of Education: Syrians**

37% of respondents reported having obtained tertiary education, while 47% reported having obtained a high school education, 13% reported having obtained primary school level education, and 2% reporting not having received any formal education.



### **Countries, Governorates of Departure and Transit Routes: Syrians**

The majority of respondents (90%) reported leaving from Syria. Among those 90% Syrians, 30% reported departing from the governorate of Damascus, 21% from Aleppo, 7% from Homs, 5% from Idleb and the remainder from other governorates within Syria. The remaining 10% reported departing from other countries, notably Turkey (7%, Lebanon (2%), and Jordan (1%).



Governorates of departure within Syria



Transit routes of Syrian respondents

The majority of migrants and refugees travelled through the same or similar countries. This variable is affected by the locations where interviews took place.

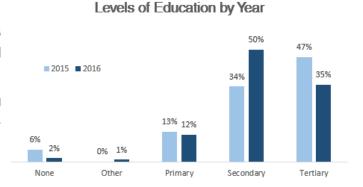
64% of the respondents reported leaving from Syria travelled through Turkey, and Greece, followed by the Western Balkans. The average number of days for this route was 21 days, with a median of 13 days. Another 16% of respondents leaving from Syria travelled through Lebanon, Turkey, and Greece, followed by the Western Balkans. The average number of days for this route was 26 days, with a median of 15 days. The majority of those Syrian respondents who departed from Turkey (97%) travelled to Greece and the Western Balkans. This trip took on average 6 days, with a median of 5 days.

# Comparison between Syrians Surveyed in 2015 and 2016

### Levels of Education

**50%** of those respondents who were surveyed in 2016 reported having obtained **secondary education**, compared to **34%** of those individuals who were surveyed in 2016.

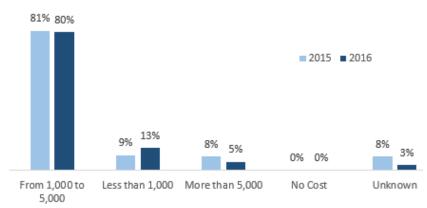
However, 47% of those surveyed in 2015 reported having obtained tertiary education, versus 35% of those individuals who were surveyed in 2016.



### **Cost of Journey**

8% of Syrian respondents surveyed in 2015 reported paying 5, 000 USD, compared to 5% of respondents surveyed in 2016.

# Cost of Journey by Year



### **Time of leaving the Departure Country**

61% of those individuals who were surveyed in 2016 reported leaving the departure country between 2 weeks and 3 months, as compared to 36% of those respondents who were surveyed in 2015.

52% of those individuals who were surveyed in 2015 left the departure country less than 2 weeks ago, versus 34% of those individuals who were surveyed in 2016.

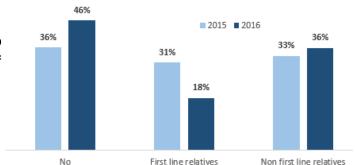
# Time of Leaving of the Departure Country by Year 61% 52% 2015 2016

Between 2 weeks Between 3 and 6 Less than 2 weeks More than 6 Unknown and 3 months months

# **Relatives at the Destination Country**

**46%** of Syrians surveyed in **2016** reported having **no relatives** in the destination countries, compared to **36%** of respondents surveyed in **2015**.

### Relatives at the Destination Country by Year



# **Afghan Nationals**

Between 8 October 2015 and 14 March 2016, **1,912** respondents of Afghan nationality were surveyed in Greece, Croatia, fYROM, Slovenia, and Hungary, which constitutes **22%** of the total number of individuals surveyed.

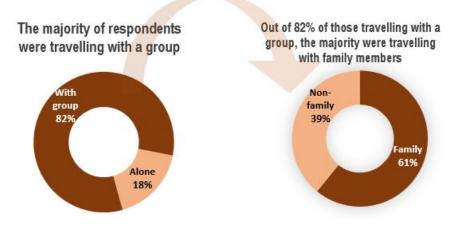
# **Afghan Respondents**

- 1,912 interviews conducted with Afghan respondents (23% of total)
- 92% of Afghans reported departing from Afghanistan
- 82% of Afghans reported travelling with a group

08 October 2015 - 14 March 2016

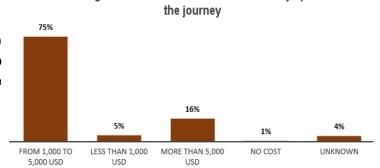
# **Demographics: Afghans**

The average Afghan respondent was 24 years old. The predominant majority of this sample was male (88%). The majority of Afghan respondents (82%) were travelling with a group, while 18% reported travelling alone. Furthermore, out of 82% of the individuals travelling with a group, 61% of respondents reported travelling with family, while 39% reported travelling with non-family members. Furthermore, out of 61% of those who were travelling with family, 35% reported travelling with non-first line relatives, 30% reported travelling with spouse and children, 14% reported travelling with parents only, while 10% reported travelling with a spouse only. The remaining 9% were travelling either with siblings or children



# **Cost of Journey: Afghans**

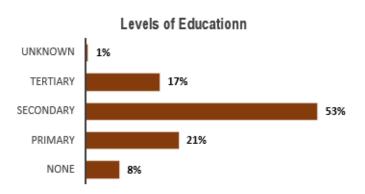
The predominant majority of the individuals (75%) reported the estimated cost of their journey from 1,000 to 5,000 USD per person, while 16% reported paying more than 5,000 USD for the journey.



Percentage of individuals and amount of money spent of

# **Levels of Education: Afghans**

17% of Afghans reported having obtained tertiary education, against 53% reported having obtained a high school education, 21% reported having obtained a primary school level education, and 8% reported not having received any formal education

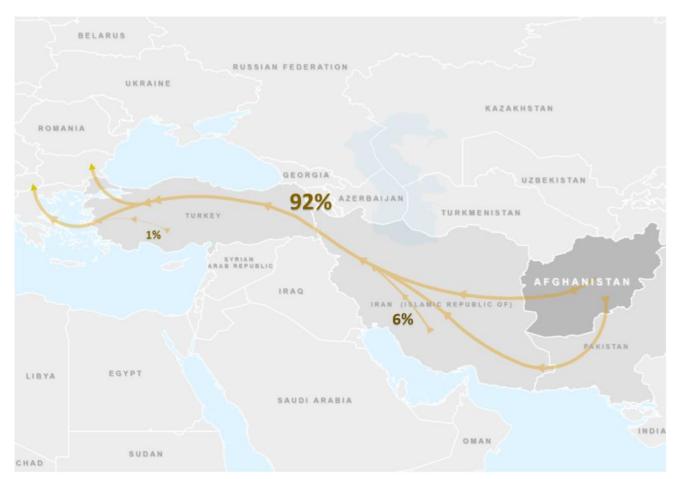


### **Countries, Provinces of Departure and Transit Routes: Afghans**

The predominant majority of respondents (92%) reported departing from Afghanistan. Among those 92% Afghans, 28% reported departing from the province of Kabul, 9% from Hirat, 6% from Balkh, another 6% from Ghazni, and the remainder from other provinces within Afghanistan. The other 8% reported departing from other countries, notably Iran (6%) and Turkey (1%).



Provinces of departure within Afghanistan



Transit routes of Afghan respondents

The majority of migrants and refugees travelled through the same or similar countries. This variable is affected by the locations where interviews took place.

**58%** of the respondents leaving from Afghanistan travelled through Iran, Turkey, and Greece, followed by the Western Balkans. The average number of days for this route was **27 days**, with a median of **22 days**. Another **10%** of respondents leaving from Afghanistan travelled through Pakistan, Iran, Turkey, Greece followed by the Western Balkans. The average number of days for this route was also **34 days**, with a median of **30 days**.

An alternative and popular route that respondents leaving from Afghanistan used went through Pakistan, Iran, Turkey, Bulgaria and the Western Balkans. 3% of the respondents used this route. It took them an average of 41 days to reach Europe, and a median of 32 days.

# **Iraqi Nationals**

Between 8 October 2015 and 14 March 2016, **1,494 respondents** of Iraqi nationality were surveyed In Greece, fYROM, Croatia, Slovenia and Hungary. Iraqis comprised **17%** of the total number of Individuals surveyed.

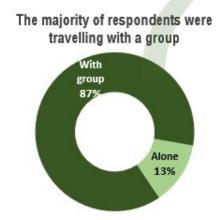
# Iraqi Respondents

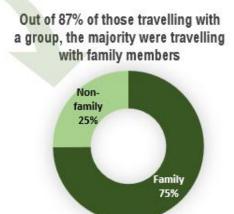
- 1,494 interviews conducted with Iraqi respondents (18% of total)
- 95% of Iraqis reported departing from Iraq
- 87% of Iraqis reported travelling with a group

08 October 2015 - 14 March 2016

# **Demographics: Iraqis**

The average Iraqi respondent was **30 years old**. The predominant majority of respondents were male **(86%)**. The majority of respondents **(87%)**, were travelling with a group, while only **13%** reported **travelling alone**. Out of 87% of the respondents travelling with a group, **75%** reported travelling with a family, while **25%** reported travelling with non-family members.

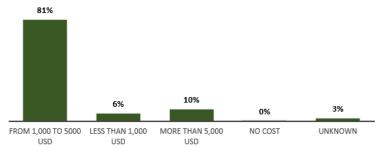




# **Cost of Journey: Iraqis**

The predominant majority of the individuals (81%) reported the estimated cost of their journey from 1,000 to 5,000 USD per person, while 10% reported paying more than 5,000 USD for the journey.

Percentage of individuals and amount of money spent of the journey



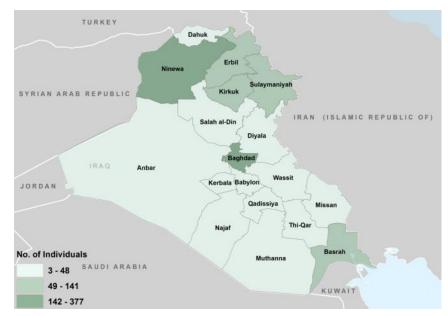
# **Levels of Education: Iraqis**

23% of respondents reported having obtained tertiary education, while 59% reported having obtained a high school education, 13% reported having obtained a primary school level education, and 3% reported not having received any formal education.

# Levels of Education TERTIARY 23% PRIMARY 13% NONE 3% SECONDARY 59%

### **Countries, Governorates of Departure and Transit Routes: Iraqis**

The majority of respondents (95%) reported leaving from Iraq. Among those 95% Iraqis, 25% reported departing from the governorate of Baghdad, 19% from Ninewa, 9% from Sulaymaniyah, 7% from Kirkuk and the remainder from other governorates. The remaining 5% reported departing from other countries, notably Turkey (3%) and Syria (1%).



Governorates of departure within Iraq



Transit routes of Iraqis respondents

The majority of migrants travelled through the same or similar countries. This variable is affected by the locations where interviews took place.

**83%** of the respondents leaving from Iraq travelled through Turkey, Greece, followed by the Western Balkans to reach Europe. The average number of days for this route was **17 days**, with a median of **13 days**.

Another **7%** of respondents leaving from Iraq travelled through Turkey, Bulgaria, followed by the Western Balkans. The average number of days for this route was also **24 days**, with a median of **21 days**.

The majority of respondents leaving directly from Turkey (93%) travelled directly to Greece and the Western Balkans. This trip took on average 9 days, with a median of 5 days.

### **Nationals from African Countries**

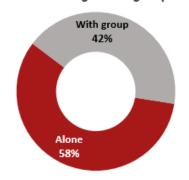
Between 8 October 2015 and 14 March 2016, **560 respondents** of African nationalities were surveyed in Greece, Croatia, Serbia, FYROM, Slovenia and Hungary. This constitutes **7%** of the total number of individuals surveyed. This group is analysed together due to the low numbers, rendering each separate national group from the continent statistically insignificant.

# **Demographics: Nationals from African Countries**

The average African respondent was 27 years old. The predominant majority of respondents were male (96%).

The majority of respondents (58%) were travelling alone, while 42% reported travelling with a group.

### The majority of respondents were travelling with a group

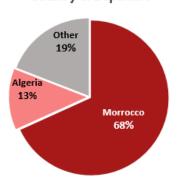


### **Countries of Departure: Nationals from African Countries**

The majority of the respondents (68%) reported departing from Morocco, while 13% reported departing from Algeria.

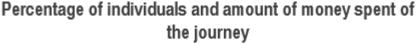
The remaining 19% reported departing from other countries.

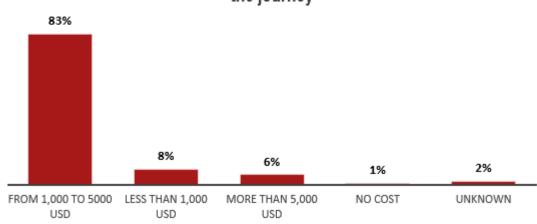
### **Country of Departure**



### **Cost of Journey: Nationals from African Countries**

The predominant majority of the individuals (83%) reported the estimated cost of their journey from 1,000 to 5,000 USD per person, while 8% reported paying less than 1,000 USD for the journey.





Questions: flow monitoring survey English		بی)	أسئلة: مسح مراقبة التدفق (عرب	
Have you already participated in this survey?		هل سبق لك المشاركة في هذه الدراسة ؟		
a. Yes	<b>b.</b> No	اب. لا	ا . نعم	
<b>1.1</b> If yes, specify country	1.2 Location	المكان / الموقع	اذا كانت الاجابة نعم, حدد البلد	
2. Nationality			الجنسية	
<b>3.</b> Sex			الجنس	
a. Male	<b>b.</b> Female	ب انثی	 أ.ذكر	
<b>4.</b> Age			العمر	
5. Level of education			مستوى التعليم	
a. None	<b>b.</b> Primary	ج در اسة ثانوية	أغير متعلم	
c. Secondary	<b>d.</b> Tertiary	د در اسة عليا (فوق الثانوية)	ب در اسة ابتدائية	
<b>6.1</b> Who are you travelling	with?		مع من تسافر؟	
a. Alone	<b>b.</b> With a group	ب مع مجموعة	أ.لوحدي	
<b>6.2</b> If with a group			اذا كانت الاجابة (مع مجموعة)	
a. Non-family/non-relatives	<b>b.</b> Family/relatives	من الاقارب /العائلة	من غير الاقارب	
<b>6.3</b> If with family/relatives			اذا كانت الاجابة مع الاقارب	
<b>a.</b> With spouse and children	<b>b.</b> With spouse only	مع الزوجة فقط	مع الزوجة والابناء	
c. With children only	d. With parent only	مع الوالدين (او احدهما)	مع الابناء فقط	
e. With other relatives (no	n first line)		اقارب اخرین	
7. From where did you dep fore departure)	art? (usual residence be-	مكان الاقامة قبل المغادرة- من اين قدمت؟) تحديد المنطقة او ) المدينة		
<b>7.1</b> Country	7.2 Location	المكان / الموقع	البلد	
<b>7.3.</b> If country of departure ent than country/nationalit how long did you stay in coresidence)	cy of origin please specify	`	اذا كانت بلد المغادرة (عادة بلد الالصلية. من فضلك حدد المدة التا (عادة بلد الاقامة)	
<b>a.</b> 1 – 2 years	<b>b.</b> 2 – 3 years	من سنتين الى 3 سنين	من سنة الى سنتين	
c. more than 3 years		کثر من 3 سنین		
<b>8.</b> Did you stay in a Refugee refugee) or IDP camp more departure?	· ·	ل سبق لك الأقامة في مخيم للاجئين او للنازحين لفترة تزيد لى شهر قبل مغادرتك؟		
a. Yes	b. No	اب. لا	ا . نعم	
9. Why did you leave?			لماذا قررت المغادرة؟	
a. Natural disasters		أ بسبب كوارث طبيعية		
<b>b.</b> War/conflict/insecurity/political reasons		ب.حروب /نزاعات/انعدام الامن/اسباب سياسية.		
c. Economic reasons		ج اسباب اقتصادية .		
d. Limited access to basic services		د.وصول محدود للخدمات الاساسية		
e. Limited access to humanitarian services		ز وصول محدود للخدمات الانسانية		
e. Other			و اخرى	
10. When did you leave?			متى غادرت؟	
a. Less than 2 weeks ago	<b>b.</b> Between 2 weeks and 3 months ago	بين اسبوعين الى ثلاثة اشهر	قبل اقل من اسبو عين	
<b>c.</b> Between 3 and 6 months ago	<b>d.</b> More than 6 months ago	منذ اكثر من ستة اشهر	بين ثلاثة الى ستة اشهر	
e. Unknown		لا اعرف		

<b>11.</b> What are the three main transit places where you spent the longest period? (from the most recent to the oldest)		ما هي اماكن العبور ( الاقامة الوقتية ) الثلاثة الرئيسية التي قضيت فيها اغلب الوقت اثناء الرحلة ( حسب التسلسل الزمني الاحدث فالاقدم )		
<b>11.1.1</b> COUNTRY 1	<b>11.1.2</b> Location	المكان / الموقع	الاحدث فالإقدم)	
<b>11.1.3</b> Departure date (Yea	l r/Month/Day)		تاريخ المغادرة (اليوم/الشهر/السا	
11.1.4 Number of days spe	nt in the transit country	`	عدد الايام التي قضيتها في بلد ال	
11.1.5 Main mode of transp	port to leave the country	<u> </u>	وسيلة التنقل المستخدمة لمغادرة	
a. Walk	<b>b.</b> Boat	زورق	المشي على الاقدام	
c. Land (vehicle or train)	d. Air	جوا	برا باستخدام واسطة نقل (سيارة,باص,قطار)	
<b>11.2.1</b> COUNTRY 2 <b>11.2</b>	.2 Location		البلد2 المكان / الموقع	
11.2.3 Departure date (Yea	r/Month/Day)	نة)	تاريخ المغادرة (اليوم/الشهر/الس	
11.2.4 Number of days spe	nt in the transit country	مرور	عدد الايام التي قضيتها في بلد ال	
11.2.5 Main mode of transp	oort to leave the country	البلد	وسيلة التنقل المستخدمة لمغادرة	
a. Walk	<b>b.</b> Boat	زورق	المشي على الاقدام	
c. Land (vehicle or train)	d. Air	جوا		
<b>11.3.1</b> COUNTRY 3	11.3.2 Location		البلد3 المكان / الموقع	
11.3 3.Departure date (Yea	ar/Month/Day)	تاريخ المغادرة (اليوم/الشهر/السنة)		
11.3 4. Number of days spe	ent in the transit country	عدد الايام التي قضيتُها في بلد المرور		
11.3 5. Main mode of trans	sport to leave the country	وسيلة التنقل المستخدمة لمغادرة البلد		
a. Walk	<b>b.</b> Boat	زورق	المشي على الاقدام	
c. Land (vehicle or train)	<b>d.</b> Air	جوا	برا باستخدام واسطة نقل (سيارة,باص,قطار)	
12. Cost of journey			رير برور. كان الأربي الأربي الأربي الماري	
a. No cost			أ.لا يوجد كلفة	
<b>b.</b> Less than 1,000 USD		(	ب اقل من 1000 دولار امیرکے	
<b>c.</b> Between 1,000 and 5,000	) USD	- امیرکی.	ج. بين 1000 و 5000 دولار	
d. More than 5,000 USD		Q	د.اکثر من 5000 دولار امیرکم	
e. Unknown		لا اعرف		
13. Intended country of des	stination	البلد الذي تنوي الوصول والبقاء فيه		
<b>14.</b> Do you have any relativ country of destination?	es/family members at	هل لديك اقارب او احد من افراد العائلة في ذلك البلد ؟		
a. Yes, first line (spouse, pa	arent, children)	أ. نعم لدي اقارب من الدرجة الاولى ( زوجة , الوالدين, الابناء)		
<b>b.</b> Yes, non-first line		ب نعم لدي اقارب ولكن ليس من الدرجة الاولى		
c. No		ج. لا ليس لدي اقارب.		
<b>15.</b> If you have relatives when did they arrived to the country of destination?		اذا كان لديك اقارب في البلد الذي تنوي الذهاب اليه: متى وصلوا الى ذلك البلد؟		
a. Less than 6 months ago	<b>b.</b> 6 months to 1 year ago	ب. منذ سته اشهر – سنة واحدة		
c. More than 1 year ago	c. Unknown	د. لا اعرف	ج. منذ اكثر من سنة	
<b>16.</b> Comments		<u> </u>	ملاحظات	

**Flow Monitoring Survey** (FMS). Please write legibly in the ANSWERING SHEET. This FORM is prepared in languages that respondent can read and point the right answer.