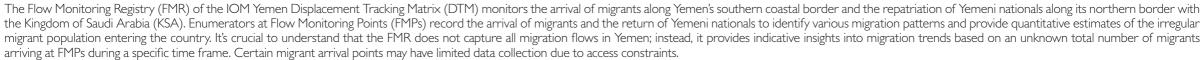
## NON-YEMENI MIGRANT ARRIVALS IN APRIL 2024





In August 2023, a joint military campaign was initiated to curb the influx of migrants into Yemen, primarily those en route to the Kingdom of Saudi Arabia and other Gulf countries. This operation targeted the coast of Lahj governorate, a major entry point for a large number of migrants (up to 15,714 migrants in March 2023). Military forces detained smugglers and chased their boats, leading to a gradual decrease in migrant flow through this coast, which eventually stopped completely over the last six months. There was a single exception in mid-December 2023 when a boat brought 110 migrants ashore.

In April 2024, the IOM Yemen DTM reported 1,479 migrants entering Yemen, a 23 percent decrease from the total figure leaving from Diibouti rarely choose Shabwah due to the significant distance between the two locations.

#### reported in the previous month (1,930 migrants). All migrants left from Bari region in Somalia (1,479) and arrived in ΔΜΡΔΙ Shabwah governorate in Yemen, which typically serves as a key entry point for migrants leaving Somalia. Moreover, migrants Although all migrants arrived through Shabwah coastal area, the number of migrants entering through same area decreased AL MAHWIT by 18 per cent in April (1,479) compared to March 2024 (1,800). Among the total migrants recorded, 22 per cent were SHABWAH children, 15 per cent were women, and 63 per cent were men. According to data collected for April 2024, 74 per cent of RAYMAH DHAMAR migrants stated that conflict was the primary reason for them leaving their country of origin. AL BAYDA AL HODEIDAH NON-YEMENI MIGRANT ARRIVALS Sex & Age Groups Migrant Arrivals by Nationality Known FM Arrival Point ERITREA Men 62% Main Migrant Flows Ethiopian Nationals 74% Boys 13% Somali Nationals 26% Gulf of Aden Women 17% DJIBOUTI Girls 7% SOMALIA Migrants by Intended Country of Destination Migrants by Country of Departure Disclaimer: This map is for illustration purposes only. Names and boundaries on this map do not imply official endorsement or acceptance by IOM. Boat arrived from Djibouti and total migrants onboard Total number of boats and total migrants Boat arrived from Somalia and total migrants onboard onboard by day of trip Saudi Arabia 100% Somalia 100% No boat arrived Total migrants onboard 263 300 250 Total Migrants per Month, by Nationality Migrants by Nationality and FMPs 200 - Ethiopian Nationals 150 12,000 - Somali Nationals Eyn Bamabad 205 46 9,000 100 6,000 50 Ethiopian Nationals Somali Nationals 13 14 15 16 Norwegian Ministry

SA'DAH

S AUDI ARABIA

HADRAMAWT

AL JAWF

OMAN

MAHARAH

#### YEMENI MIGRANTS RETURNING TO YEMEN NON-YEMENI MIGRANTS LEAVING YEMEN



5,046 **?** Yemeni Migrant Returnees

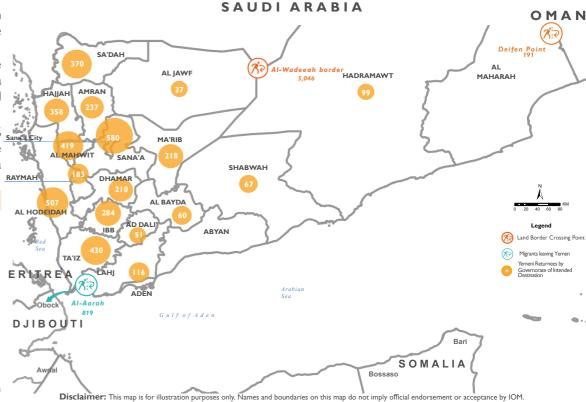
Non-Yemeni Migrants leaving Yemen

The DTM team identified 5,046 Yemeni returnees in April 2024, a 19 percent increase compared to the number of returnees in March (4,226 individuals). Additionally, the team also recorded total of 191 migrants that were deported from Oman back to Deifen Point in Shahan district of Al Maharah governorate, Yemen. All deported migrants from Oman were Ethiopian nationals.

The worsening humanitarian crisis in Yemen has compelled many migrants to make difficult decision to return to their home countries in the Horn of Africa, some have reportedly been deported by authorities. In April 2024, the DTM recorded a total of 819 migrants leaving Yemen either voluntarily or were deported by boat from Yemen. This group was composed of 91 per cent men, eight per cent women, and less than one per cent children.

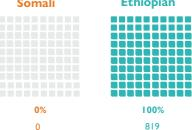
Furthermore, in April 2024, the Djibouti DTM team reported a total of 631 migrants (93% men, 4% women, and 3% sand City children) arrived in Djibouti from Yemen after undertaking a perilous journey back home. These figures underscore the significant challenges migrants in Yemen face and the desperate circumstances that have led them to risk dangerous sea voyages.

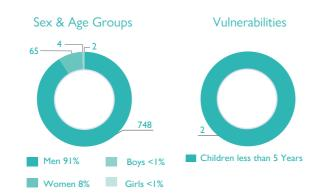
### YEMENI MIGRANT RETURNEES Number of Returnees by Travel Documents and Month Sex & Age Groups **Vulnerabilities** 8,000 7.000 6.000 4,660 5,034 4,751 4,851 5,015 5,000 4,000 3,000 4,771 2.000 1.000 Unaccompanied children Children less than 5 Years ■ Elderly Persons (60+) Girls 1% Yemenis returned with Travel Documents Yemenis returned without Travel Documents Pregnant or Lactating



# NON-YEMENI MIGRANTS LEAVING YEMEN

Migrant Returnees by Nationality **Ethiopian** Somali





No boat departed Total migrant returnees onboard 80 60 40 20 18 19 20 21 22 23 24 25 9 10 11 12 13 14 15



Boat departed to Djibouti and total migrant returnees onboard

Boat departed to Somalia and total migrant returnees onboard

Total number of boats and total non-Yemeni

migrant returnees onboard by day of trip